HYUNDAI SOLAR MODULE



G12 PERC Shingled

HiE-S430HG(FB) HiE-S435HG(FB) HiE-S440HG(FB)





For Both Residential & Commercial **Applications**



More Power Generation In Low Light



G12 PERC Shingled

G12 PERC Shingled Technology provides ultra-high efficiency with better performance in low irradiation. Maximizes installation capacity in limited space.



Reliable Warranty

Global brand with powerful financial strength provide reliable 25-year warranty. (Australia and Europe Only)



Mechanical Strength

Tempered glass and reinforced frame design withstand rigorous weather conditions such as heavy snow and strong



UL / VDE Test Labs

Hyundai's R&D center is an accredited test laboratory of both UL and VDE.

Hyundai's Warranty Provisions



· 25-Year Product Warranty

 On material and workmanship **Australia and Europe Only**



25-Year Performance Warranty

- · Initial year: 98.0%
- · Linear warranty after second year: with 0.55%p annual degradation, 84.80% is guaranteed up to 25 years

About Hyundai Energy Solutions Co., Ltd

Established in 1972, Hyundai Heavy Industries Group is one of the most trusted names in the heavy industries sector and is a Fortune 500 company. As a global leader and innovator, Hyundai Heavy Industries is committed to building a future growth engine by developing and investing heavily in the field of renewable energy.

As a core energy business entity of HHI, Hyundai Energy Solutions has strong pride in providing High-quality PV products to more than 3,000 customers worldwide.

Certification













Printed Date: 06/2022 www.hvundai-es.co.kr

Electrical Characteristics		Mono-Crystalline Module (HiE-SHG(FB))		
		430	435	440
Nominal Output (Pmpp)	W	430	435	440
Open Circuit Voltage(Voc)	V	43.5	43.6	43.7
Short Circuit Voltage (Isc)	А	12.68	12.79	12.90
Voltage at Pmax (Vmpp)	V	36.1	36.2	36.3
Cuurent at Pmax (Impp)	А	11.92	12.02	12.13
Module Efficiency	%	20.7	20.9	21.1
Cell Type	-	PERC Mono-Crystalline Silicon Shingled		
Maximum System Voltage	V	1,500		
Temperature Coefficiency of Pmax	%/°C	-0.34		
Temperature Coefficiency of Voc	%/°C	-0.27		
Temperature Coefficiency of Isc	%/°C	0.04		

^{*}All data at STC(Standard Test Conditions). Above data may be changed without prior notice.

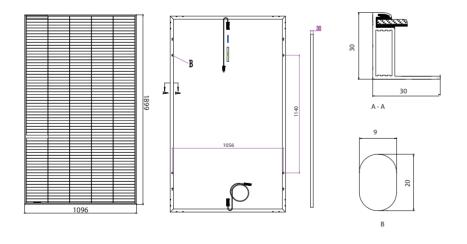
*Tolerance of Pmax:0~+5W.

*Measuring uncertainty of power:±3%.

Mechanical Characteristics

Dimensions	1,899 × 1,096× 30 mm (L × W × H)			
Weight	21.8kg			
Solar Cells	320 Cells, PERC Mono-crystaline Shingled (210 $ imes$ 210mm)			
Output Cables	4mm²,+500mm/-1100mm(Vertical), +220mm/-180mm(Horizontal) Connector Stäubli: MC4-Evo2			
Junction Box	IP68, TUV&UL, two diodes			
Construction	Front Glass: AR Coated tempered glass, 3.2mm Encapsulation: EVA (Ethylene-Vingl-Acetate)			
Frame	Anodized Aluminum			

Module Diagram (Unit: mm)

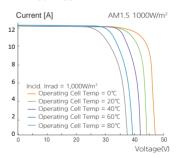


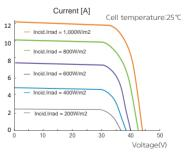
Installation Safety Guide

- Only qualified personnel should install or perform maintenance.
- Be aware of dangerous high DC voltage.
- Do not damage or scratch the rear surface of the module.
- Do not handle or install modules when they are wet.

Nominal Operating Cell Temperature	42.3°C (±2°C)
Operating Temperature	-40 ~ 85 °C
Maximum System Voltage	DC 1,500 / 1,000 (IEC)
Fire Rating	Class C
Series Fuse Rating [A]	25
Maximum Surface Load Capacity	Front 5,400 Pa Rear 2,400 Pa

I-V Curves







Manufactured in China



^{*} Performance deviation of Voc [V], Isc [A], Vm[V] and $Im[A]:\pm 3\%$.